



The Lane Departure Warning¹ system provides support and active assistance to avoid dangerous situations. A camera recognizes the edge of the road and its markings, and the system warns the driver of unintentional lane changes.


¹Requires clearly definable lane markings that are not obscured by rain, snow, etc. Lane Departure Warning feature is not a substitute for the driver's own responsibility in maintaining safe control of the vehicle.



It's a cinch to control the 8-speed Steptronic Automatic transmission with Sport and Manual shift modes from the luxurious driver's cabin. The iDrive controller is touch-sensitive and turns navigating into a simple task, while letting you focus on the road ahead.

BMW X1 EXTERIOR COLORS

NON-METALLIC



300 Alpine White (Non-metallic)



668 Jet Black (Non-metallic)


METALLIC



475 Black Sapphire Metallic



A83 Glacier Silver Metallic



A96 Mineral White Metallic



B39 Mineral Gray Metallic



B45 Estoril Blue Metallic



B53 Sparkling Brown Metallic



C07 Dark Olive Metallic



C10 Mediterrannean Blue Metallic



C29 Chestnut Bronze Metallic

BMWX1 UPHOLSTERY

SENSATEC



KCFY Canberra Beige SensaTec



KCSW Black SensaTec

Leather: Leather on all seating surfaces; other components may be Leather or SensaTec.

DAKOTA LEATHER



PDFY Canberra Beige Dakota Leather



PDMZ Mocha Dakota Leather



PDN4 Black Dakota Leather / Blue Highlight



PDOA Oyster Dakota Leather



PDSW Black Dakota Leather

BMWX1 INTERIOR TRIMS




4LU High-gloss Black trim / Pearl Chrome highlight



4WF Aluminum Hexagon trim / Estoril Blue matte highlight



4LR Fine-wood Fineline trim / Pearl Chrome highlight



4WE Aluminum Hexagon trim / Pearl Chrome highlight



4F7 Fine-wood Oak Grain trim / Pearl Chrome highlight



4LS Brushed Aluminum trim / Pearl Chrome highlight

BMWX1 WHEELS/TIRES



Double Spoke Bicolor light alloy wheels (Style 570M)

18 x 7.5 front and rear; and 225/50 front and rear run-flat performance^{1,2,3} or all-season tires^{1,2}



Y Spoke light alloy wheels (Style 511) 19 x 8.0 front and rear; and 225/45 front and rear run-flat performance tires^{1,2,3}



Double Spoke Bicolor light alloy wheels (Style 572M)

19 x 8.0 front and rear; and 225/45 front and rear run-flat performance tires^{1, 2}



Y Spoke light alloy wheels (Style 566) 18 x 7.5 front and rear; and 225/50 front and rear run-flat all-season tires^{1,2}



Y Spoke light alloy wheels (Style 569) 18 x 7.5 front and rear; and 225/50 front and rear run-flat all-season tires^{1,2}

Get the latest information on standard and optional features, packages and technical specifications. Visit bmwusa.com and select the BMW model of your choice.

¹ Does not come equipped with spare wheel and tire.

² Driving over rough or damaged road surfaces, as well as debris, curbs and other obstacles, can cause serious damage to wheels, tires and suspension parts. This is more likely to occur with low-profile tires, which provide less cushioning between the wheel and the road. Be careful to avoid road hazards and reduce your speed, especially if your vehicle is equipped with low-profile tires.

³ Performance tires include Mobility Kit; not recommended for driving in ice and snow conditions.

BMWX1 PACKAGES

DRIVER ASSISTANCE PACKAGE

Rear-view Camera
Park Distance Control

Parking Assistant

LUXURY PACKAGE

Fine-wood Oak Grain trim / Pearl Chrome highlight (options available)

Dakota Leather Upholstery

PREMIUM PACKAGE

Power-folding mirrors

Universal garage-door opener

Comfort Access keyless entry

Panoramic moonroof

Automatic-dimming driver exterior mirrors

Automatic-dimming rear-view mirror

Lumbar support

Ambiance lighting

LED Headlights with Cornering Lights

SiriusXM® Satellite radio with 1-year subscription

TECHNOLOGY PACKAGE

Head-up Display

BMW Online and BMW Apps

Advanced Real Time Traffic Information

BMW Remote Services

Enhanced USB and Bluetooth® plus

Smartphone Integration

BMW Navigation System with touchpad Controller

BMW Connected App Compatibility

DRIVER ASSISTANCE PLUS

Active Driving Assistant¹

Automatic high beams

Speed Limit Info

COLD WEATHER PACKAGE

Heated steering wheel Heated front seats

M SPORT PACKAGE

18-inch Double Spoke Bicolor wheels (Style 570)

(options available)

Sport Automatic transmission

High-gloss roof rails

Sport seats

Aluminum Hexagon trim with Estoril Blue matte highlight

(options available)

M sport suspension

M steering wheel

Aerodynamic kit

Shadowline exterior trim

Get the latest information on standard and optional features, packages and technical specifications. Visit bmwusa.com and select the BMW model of your choice.

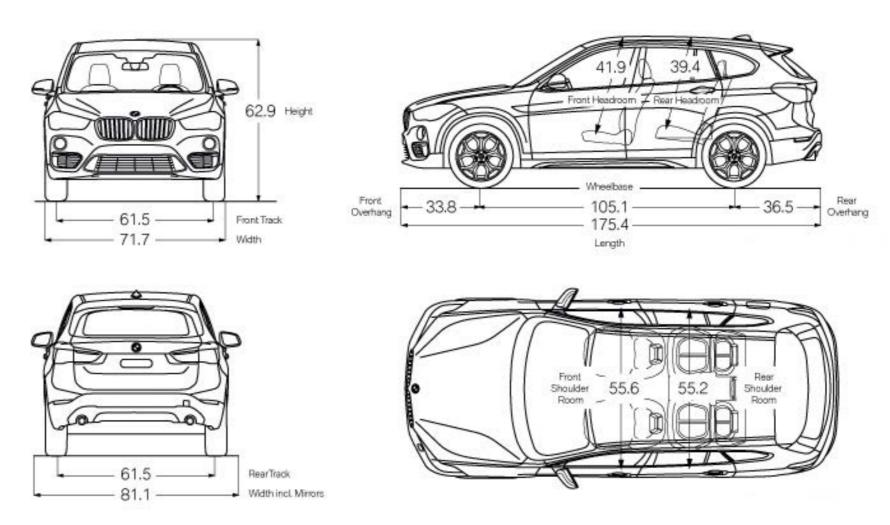
¹ Active Driving Assistant is not a substitute for the driver's own responsibility in maintaining safe control of the vehicle.

BMWX1 TECHNICAL DATA



	sDrive 28i	xDrive28i
ENGINE	2.0-liter TwinPower Turbo inline 4-cylinder 228 hp @ 5000-6000 / 258 lb-ft @ 1450–4500	
OUTPUT @ RPM		
0-60 MPH (sec) ¹	6.6	6.3
CITY / HIGHWAY / COMBINED MPG	23/32/26	22/31/25

All dimensions in technical drawings are given in inches.



Figures subject to change. Please visit your BMW Retailer or bmwusa.com for the most up-to-date information.

¹BMW AG preliminary test results. Actual acceleration results may vary, depending on specification of vehicle; road and environmental conditions; testing procedures and driving style. These results should be used for comparison only and verification should not be attempted on public roads. BMW urges you to obey all posted speed laws and always wear safety belts. Get the latest information on standard and optional features, packages and technical specifications. Visit **bmwusa.com** and select the BMW model of your choice.